



# POWER QUALITY METER PREMIUM POWER & ENERGY

PQM 16

# **APPLICATIONS**

**Control & Relay Panel** 

**Energy Management System** 

**DG Set Panels** 


LT / HT Panel

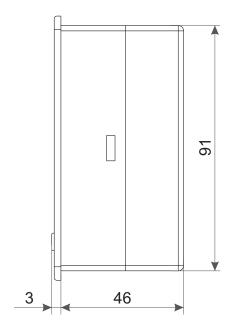
**Power Control Center Panels** 

**Motor Control Center Panels** 



# **Mechanical Dimensions Body Dimensions**



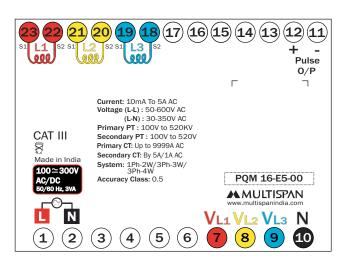


### **FRONT VIEW**

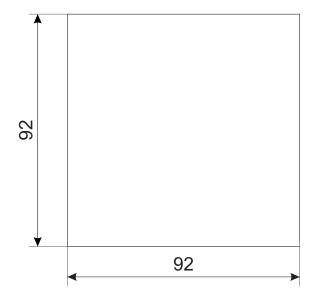
All dimensions are in mm

## **RIGHT SIDE VIEW**

# **Connection Diagram**



# **Panel Cutout**





## TECHNICAL DATA

Proper conclusion about energy consumption and power quality can only be made through measurements that extend beyond the feed point. To locate disturbances or energy wasters,data must be recorded at multiple points in the network, the granularity (resolution) of the measurement is key. The new PQM series is an ideal solution for this task. It is suitable for measuring and controlling electrical variables, energy consumption as well as monitoring the power quality parameters, such as harmonics. It is used in energy distribution systems, for example, to record cost centres and monitor thresholds.

#### **Harmonics Measurement**

- THD measurement For Voltage And Current, Up to 32 Harmonic.
- Individual Harmonics up to 32 order For Voltage.
- Individual Harmonics up to 32 order For Current.

#### **Demand Measurement**

- For Active Power.
- For Apparent Power.
- Display Of Minimum and Maximum Values.

#### **Complete Energy Measurement**

- Import Active Energy.
- Export Active Energy.
- NET Active Energy.
- Total Active Energy.
- Total Apparent Energy.
- Import Reactive Energy.
- Export Reactive Energy.
- Lag & Lead Reactive Energy.
- Total Reactive Energy.



## **Meter Type**

 $1\Phi 2W / 3\Phi 4W / 3\Phi 3W$  (Selectable)

## **Measurement Accuracy**

Class 0.5

Input		
Voltage		
Direct Voltage	30 To 350V AC ( L-N ) 50 To 600V AC ( L-L )	
Current		
Secondary Current AC	10mA to 5Amp AC	
Primary PT	100V to 520KV	
Secondary PT	100V to 520V	
Primary CT	Up to 9999A	
Secondary CT	By 5A/1A	
Voltage THD%	Upto 32 Level	
Current THD%	Upto 32 Level	

Output		
Pulse Output ( Optional )	Voltage :- External 24V DC Current Capacity :- 25mA Pulse width :- 50 to 500ms	

<b>Environmental Characteristics</b>		
Working Temperature	0 to 55 °C	
Storage Temperature	0 to 55°C	
Relative Humidity	95% RH Non-condensing	
Warm up time	5 minutes	

Display & Keys		
LCD with Backlight, 4 Row		
9 Digit for Energy Display		
Bargraph Representation for current		
Key	PRG, VAF, THD, P/PF, E	

Auxiliary Power Supply		
Power Supply	100 to 300V AC/DC	
Compliance for Isolation	Between Power Supply and all Inputs is tested at 2KV for 1 minute	

Mechanical Characteristics		
Mounting Type	Panel Mount	
Dimension (HxWxD) mm	98 x 98 x 46	
Panel Cutout (HxW) mm	92 x 92	
Material Body	Polycarbonate (PC)	
Terminal Screw Size	M3	
Screw Torque (N.m)	0.5	
Wire Gauge (AWG)	28-12	
Weight (Approx) gms	Unpacked : 225 Packed : 280	
Accessories	1 Pair of Mounting Clamps	

PQM 16 Power Quality Meter

Certification